Flame Detection



Talentum[®] 16519

Flameproof (Exd) IR³ Flame Detector

The Talentum[®] flameproof triple Infra-Red (IR³) Flame Detector is designed to protect hazardous areas where open fires may be expected and detects almost all flames, including hydrocarbon fires with 4.3μ m emissions through to invisible fires such as hydrogen.

The IR³ Flame Detector is sensitive to flickering, low frequency (I - I 5Hz) infra-red radiation emitted by flames during combustion even if the lens is contaminated by a layer of oil, dust, water, vapour or ice.

This detector has three IR sensors which respond to different IR wavelengths in order to discriminate between flames and spurious sources of radiation. False alarms from flickering sunlight are avoided by a combination of filters and signal processing techniques.

The Talentum $^{\rm @}$ IR 3 detector has selectable output options of relay contacts or 4-20mA signal, as standard.

Features

- Excellent immunity to false sources
- Tolerant of fumes, vapours, dust and mist
- Suitable for indoor and outdoor areas
- Unaffected by convection currents, draughts or wind
- Proven response to multiple fuel types
- Multi-spectrum detection
- Selectable output options
- Selectable response speed
- Selectable sensitivity levels
- Built in auto and manual test
- Low current consumption
- Fast response to fire

Approvals



Worldwide approvals include EN54:10, with VdS and LPCB certification.

Visit www.ffeuk.com for up to date approvals information.



Applications

- Chemical Plants
- Waste Recycling
- Nuclear Power Sites
- Engine Rooms
- Spray Booths
- Pharmaceutical Production
- Military Applications
- Marine Industry
- Printing

Accessories

07127 Adjustable Mount Bracket S.S. (316) 07279 Stainless Steel Weather Shield (304) 12555 Air Purge (ExD housing) 16091 Portable Flame Detector Tester

Refineries

- Fuel Loading Racks
- Storage Tanks
- Aircraft Hangers
- Petrochemical Onshore/Offshore
- Biomass Storage and Handling
- LNG/LPG Production
- Coal Handling



Talentum[®] 16519

Mechanical Specification

Housing Material	Copper Free Aluminium Alloy	
Housing Colour	Red	
Dimensions	150(H) x 146(W) x 137(D) mm	
Weight	2.5kg	
Cable Gland Entries	3 x 20mm	
Wiring	1.0 to 4.0mm ²	

Electrical Specification

•			
Supply Voltage	14 to 30Vdc		
Quiescent Current	8mA, RL2 energised		
	4mA, current loop, RL2 off		
	3mA, RL2 off		
Alarm Current	28mA, RLI & RL2 energised		
	20mA, current loop, RL1 & 2 off		
	9mA, RLI energised		
Power Up Time	2 seconds max.		
Test Signal Voltage	14 to 30Vdc		
Relay Outputs	Normally Open or Normally Closed		
- Programmable	Latching or Non-latching		
- Ratings: Current	1.0A Max.		
Voltage	50Vdc Max.		
Power	30W Max.		
	(Note: Resistive Loads Only)		

Environmental

Operating Temperature	-10°C to +55°C
Storage Temperature	-20°C to +65°C
Relative Humidity	95% Non condensing
IP Rating	IP66

Performance

	0.1m ² n-heptane at 25m		
- Class 3	0.1m² n-heptane at 12m		
	(see EN54:10 for sensitivity settings)		
Field of View	90° min. Cone		
Operating Wavelength			
Band - IR	0.75 to 2.7µm		



FFE Limited 9 Hunting Gate, Hitchin Hertfordshire, SG4 0TJ UK

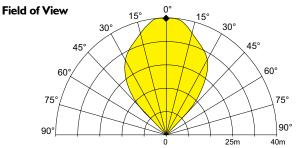
t +44 (0) 1462 444 740 e sales@ffeuk.com w www.ffeuk.com

Approvals

FM Approved	Cert. No. 3059453	
CPR	2831-CPR-F0578	
LPCB	1204a/06	
VdS	G212189	
Baseefa ATEX	Baseefa08ATEX0270	
Baseefa IECEx	IECEx BAS 08.0073	

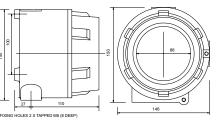
Response Characteristics – High Sensitivity

Fuel	Flame Size m (ft)	Distance m (ft)	FFE Factory Tested Distance m (ft)	Average Response time (seconds)
n-Heptane* (Yellow flame)	0.3 x 0.3 (x)	25 (82)	60 (196)	8
Methylated Spirit* (Clear flame)	0.5×0.5 (1.6×1.6)	25 (82)	60 (196)	12
Hydrogen (non-visible flame)	0.1 x 0.5 (0.3 x 1.6)	12 (39)	30 (98)	16

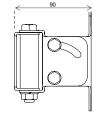


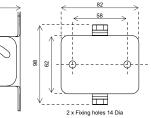
To meet the requirements of EN54:10 clause 5.4, where the ratio of the response points. Dmax: Dmin should not exceed 1.41, the horizontal and vertical viewing angles max should not exceed $\pm 30^{\circ}$.

Flame Detector



Mounting Bracket





Dimensions mm

Installation Recommendations

Please refer to our User Manual for mounting and wiring instructions. The installation of Talentum flame detectors should be undertaken in accordance with recognised national or international standards and codes of practice.

Specifications and wining information are provided for information only and are believed to be accurate. FFE Ltd assumes no responsibility for their use. Data and design are subject to change without notice. Installation and wining instructions are shipped with the products and should always be used for actual installation. For more information, contact your Sales Representative.

Document Part No: 24-0253-05

